



InfiniRack Data Center Cabinet

Endlessly Customizable

InfiniRack was born to address the demands of modern data center environments. With millions of possible configurations, excellent load ratings, maximum internal available space, superior airflow and cable management, and much more, it offers a better solution for an industry that's rapidly evolving. It's the new standard for data center cabinets.





Configured-to-Order

Every InfiniRack is configured based on your unique order. There's no such thing as a "standard" unit. The standard is what you make it. All cabinets ship preassembled and with selected accessories installed.



Maximum Internal Usable Space

With a low-profile frame design and integrated dual PDU channels, InfiniRacks are engineered to maximize internal usable space.



Excellent Load Ratings

Featuring static load ratings of 4,000 lb (1814 kg) and dynamic load ratings of 3,000 lb (1361 kg), InfiniRacks are designed to accommodate ever-growing densities.



Superior Cable Management

Multiple vertical cable management options are available, some of which feature toolless installation and removal. Pro versions include a lashing panel to relieve stress on cable terminations and hinged covers to keep it all concealed.



Recessed PDU Mounting

Dual PDU channels are integrated into the frame's rear corners, allowing for recessed PDU mounting, maximizing access to rack mounted equipment.



Efficient Airflow Management

Brush panels allow cable passthrough while mitigating leakage of hot exhaust air, an optional air dam kit seals gaps around the perimeter of the front mounting rails, and 31.5" (800 mm) wide InfiniRacks include grommets in all rail openings.



Optional Shock Packaging

The InfiniRack Shock Packaging option is third party tested to ISTA 3E standards, and protects your cabinet and contents in transit and supports loads up to 3000 lb (1361 kg).







Certifications _____

UL Standards	UL2416
Protection Rating	IP20
Specification	EIA-310
Compliance	RoHS

New Frame Architecture

New frame architecture to support robust load ratings: 4,000 lb (1814 kg) static, 3,000 lb (1361 kg) dynamic (rolling casters).

Top Panel Brushes

Brush-sealed cable openings on the top panel are included as standard, ensuring easy cable passthrough while maintaining optimal airflow.

Dual Recessed PDU Channels

Integrated dual recessed PDU channels address an industrywide problem of PDUs interfering with 19" EIA spacing in 23.6" (600 mm) wide cabinets.

Vertical Cable Managers

The new finger-style vertical cable managers (short or long fingers) feature toolless installation and removal. The Pro options include a lashing panel and hinge cover.

Front-to-Rear Cable Trough

The front-to-rear cable trough provides a dedicated cable pathway through openings in the equipment mounting rails in 31.5" (800 mm) wide cabinets.

Multiple Door Lock Options

Keep your cabinet secure with a premium swing handle with keyed entry, combination, or electronic door lock options to suit your preference.

Reversible Doors with Optimized Airflow

The high-quality, rigid front and split rear doors feature an 78% open hexagonal perforation to maximize airflow. The quick-release hinges allow for easy door removal and reversibility.

Air Dam Kit

Maximize your thermal efficiency with the optional air dam kit that seals the perimeter of the front pair of equipment mounting rails.

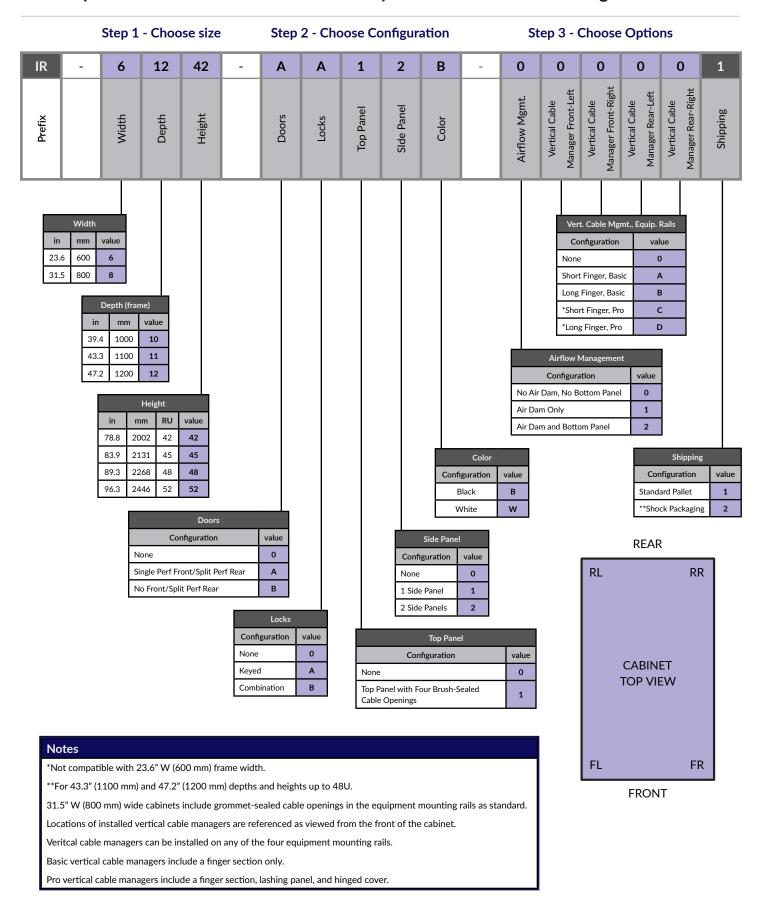
Adjustable Mounting Rails

The equipment mounting rails are easily adjusted, providing the ability to quickly reposition from front to back. Frame interior includes depth markings for reference.

Heavy-Duty Casters and Leveling Feet

Four heavy-duty swivel casters come standard with InfiniRack, providing easy transport when not on leveling feet.

Use the part number matrix below to build out your InfiniRack cabinet configuration.



Dimensions

Width Options - inches (mm)	
in	mm
23.6"	600 mm
31.5"	800 mm

Height Options - inches (mm)		
RU	*Overall	Frame Only
42	78.8" (2001 mm)	76.6" (1946 mm)
45	84.0" (2135 mm)	81.9" (2079 mm)
48	89.3" (2268 mm)	87.1" (2213 mm)
52	96.3" (2446 mm)	94.1" (2391 mm)

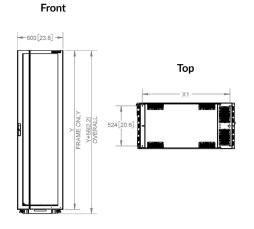
^{*}Overall height measurements include casters and leveling feet.

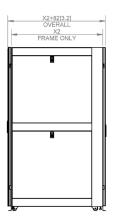
	Depth Options (frame only) - inches (mm)		
in	mm	Rail Max - in (mm)	With Doors - in (mm)
31.5"	800 mm	24.0" (610 mm)	34.7" (882 mm)
39.4"	1000 mm	31.9" (810 mm)	42.6" (1082 mm)
43.3"	1100 mm	35.8" (910 mm)	46.5" (1182 mm)
47.2"	1200 mm	39.8" (1010 mm)	50.5" (1282 mm)

Cable Managers - Rail Setback in (mm)		
Basic Short	4.5" (115 mm)	
Basic Long	7.1" (178 mm)	*Rail setback is the minimum
Pro Short	5.0" (125 mm)	mounting depth required for each cable manager.
Pro Long	7.5" (188mm)	-

Dimension Drawings

600 mm Wide Cabinet





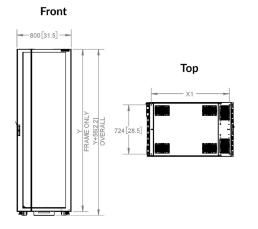
Side

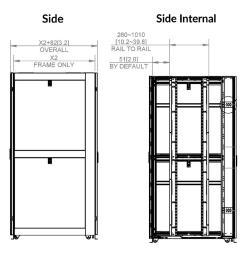
280-1010 (10.2-39.8) RAIL TO RAIL

Side Internal

PN	X1	X2	X3	Y
IR-60842	750[29.5]	800[31.5]	630[24.8]	1946[76.6]
IR-60845	750[29.5]	800[31.5]	630[24.8]	2079[81.9]
IR-60848	750[29.5]	800[31.5]	630[24.8]	2212[87.1]
IR-60852	750[29.5]	800[31.5]	630[24.8]	2390[94.1]
IR-61042	950[37.4]	1000[39.4]	830[32.7]	1946[76.6]
IR-61045	950[37.4]	1000[39.4]	830[32.7]	2079[81.9]
IR-61048	950[37.4]	1000[39.4]	830[32.7]	2212[87.1]
IR-61052	950[37.4]	1000[39.4]	830[32.7]	2390[94.1]
IR-61142	1050[41.3]	1100[43.3]	930[36.6]	1946[76.6]
IR-61145	1050[41.3]	1100[43.3]	930[36.6]	2079[81.9]
IR-61148	1050[41.3]	1100[43.3]	930[36.6]	2212[87.1]
IR-61152	1050[41.3]	1100[43.3]	930[36.6]	2390[94.1]
IR-61242	1150[45.3]	1200[47.2]	1030[40.6]	1946[76.6]
IR-61245	1150[45.3]	1200[47.2]	1030[40.6]	2079[81.9]
IR-61248	1150[45.3]	1200[47.2]	1030[40.6]	2212[87.1]
IR-61252	1150[45.3]	1200[47.2]	1030[40.6]	2390[94.1]

800 mm Wide Cabinet





PN	X1	X2	X3	Y
IR-80842	750[29.5]	800[31.5]	630[24.8]	1946[76.6]
IR-80845	750[29.5]	800[31.5]	630[24.8]	2079[81.9]
IR-80848	750[29.5]	800[31.5]	630[24.8]	2212[87.1]
IR-80852	750[29.5]	800[31.5]	630[24.8]	2390[94.1]
IR-81042	950[37.4]	1000[39.4]	830[32.7]	1946[76.6]
IR-81045	950[37.4]	1000[39.4]	830[32.7]	2079[81.9]
IR-81048	950[37.4]	1000[39.4]	830[32.7]	2212[87.1]
IR-81052	950[37.4]	1000[39.4]	830[32.7]	2390[94.1]
IR-81142	1050[41.3]	1100[43.3]	930[36.6]	1946[76.6]
IR-81145	1050[41.3]	1100[43.3]	930[36.6]	2079[81.9]
IR-81148	1050[41.3]	1100[43.3]	930[36.6]	2212[87.1]
IR-81152	1050[41.3]	1100[43.3]	930[36.6]	2390[94.1]
IR-81242	1150[45.3]	1200[47.2]	1030[40.6]	1946[76.6]
IR-81245	1150[45.3]	1200[47.2]	1030[40.6]	2079[81.9]
IR-81248	1150[45.3]	1200[47.2]	1030[40.6]	2212[87.1]
IR-81252	1150[45.3]	1200[47.2]	1030[40.6]	2390[94.1]



Vertical Cable Manager - Pro

- Configure cable manager with InfiniRack (recommended) or order separately
- Short and long finger options
- Finger openings are spaced in 1U increments for optimal cable management
- Includes lashing panel and removable hinged covers
- Lashing panel attaches to cabinet frame
- Only compatible with 800 mm wide cabinet

Part Number	Standard Description
E010011-00X	Vertical Cable Manager for InfiniRack Cabinet; for 31.5" W (800 mm) x 42U Cabinets; Pro Version; Short Finger
E010011-01X	Vertical Cable Manager for InfiniRack Cabinet; for 31.5" W (800 mm) x 45U Cabinets; Pro Version; Short Finger
E010011-02X	Vertical Cable Manager for InfiniRack Cabinet; for 31.5" W (800 mm) x 48U Cabinets; Pro Version; Short Finger
E010011-03X	Vertical Cable Manager for InfiniRack Cabinet; for 31.5" W (800 mm) x 52U Cabinets; Pro Version; Short Finger
E010011-04X	Vertical Cable Manager for InfiniRack Cabinet; for 31.5" W (800 mm) x 42U Cabinets; Pro Version; Long Finger
E010011-05X	Vertical Cable Manager for InfiniRack Cabinet; for 31.5" W (800 mm) x 45U Cabinets; Pro Version; Long Finger
E010011-06X	Vertical Cable Manager for InfiniRack Cabinet; for 31.5" W (800 mm) x 48U Cabinets; Pro Version; Long Finger
E010011-07X	Vertical Cable Manager for InfiniRack Cabinet; for 31.5" W (800 mm) x 52U Cabinets; Pro Version; Long Finger



Vertical Cable Manager - Basic

- Configure cable manager with InfiniRack (recommended) or order separately
- Short and long finger options
- Finger openings are spaced in 1U increments for optimal cable management
- Attach to vertical equipment mounting rails
- Toolless install and removal
- *Available in black only

Part Number	Standard Description
E010010-00B	Vertical Cable Manager for InfiniRack Cabinet; 42U; Basic; Short Finger ; Black
E010010-01B	Vertical Cable Manager for InfiniRack Cabinet; 45U; Basic; Short Finger ; Black
E010010-02B	Vertical Cable Manager for InfiniRack Cabinet; 48U; Basic; Short Finger ; Black
E010010-03B	Vertical Cable Manager for InfiniRack Cabinet; 52U; Basic; Short Finger ; Black
E010010-04B	Vertical Cable Manager for InfiniRack Cabinet; 42U; Basic; Long Finger; Black
E010010-05B	Vertical Cable Manager for InfiniRack Cabinet; 45U; Basic; Long Finger; Black
E010010-06B	Vertical Cable Manager for InfiniRack Cabinet; 48U; Basic; Long Finger; Black
E010010-07B	Vertical Cable Manager for InfiniRack Cabinet; 52U; Basic; Long Finger; Black



Lashing Panel

- Supports cable bundles and relieves stress on cable terminations
- Included with Pro vertical cable managers
- Attaches to the cabinet frame and its position is adjustable front-to-rear

Part Number	Standard Description
E010013-00X	Cable Lashing Panel for InfiniRack Cabinet; 5.6" W (143 mm); 42U
E010013-01X	Cable Lashing Panel for InfiniRack Cabinet; 5.6" W (143 mm); 45U
E010013-02X	Cable Lashing Panel for InfiniRack Cabinet; 5.6" W (143 mm); 48U
E010013-03X	Cable Lashing Panel for InfiniRack Cabinet; 5.6" W (143 mm); 52U
E010013-04X	Cable Lashing Panel for InfiniRack Cabinet; 8.1" W (206 mm); 42U
E010013-05X	Cable Lashing Panel for InfiniRack Cabinet; 8.1" W (206 mm); 45U
E010013-06X	Cable Lashing Panel for InfiniRack Cabinet; 8.1" W (206 mm); 48U
E010013-07X	Cable Lashing Panel for InfiniRack Cabinet; 8.1" W (206 mm); 52U



Front-To-Rear Cable Trough

- Provides a 3.4"W x 2.3"H (87 mm x 59 mm) front-to-rear dedicated cable pathway
- Telescoping design works with cabinet rail spacing from 18.9" to 29.7" (479 mm to 756 mm)
- Attaches to rail openings present in 31.5" (800 mm) wide cabinets

Part Number	Standard Description
E010012-00B	Front-to-Rear Cable Trough for InfiniRack Cabinet; for 31.5" W (800 mm) Cabinets; Sold Each; Black
E010012-00W	Front-to-Rear Cable Trough for InfiniRack Cabinet; for 31.5" W (800 mm) Cabinets; Sold Each; White



Cable Pathway Support Kit

- Support cable pathway from the top of the InfiniRack cabinet
- Adjustable from front to rear along tracks/ pathway aligning with openings in the top panel
- Single-tier or two-tier options
- Adjust the pathway height in 1" increments for cable ladder height
- Compatible with 47.2" (1200 mm) deep cabinet frames only. Aluminum extrusion may be cut down for other cabinet frame depths

Part Number	Standard Description
E010049-010	Cable Ladder Support Kit for 47.2" D InfiniRack Cabinet, Single Tier, 6"H (150 mm), Sold in Pairs, Black
E010049-020	Cable Ladder Support Kit for 47.2" D InfiniRack Cabinet, Two Tier, 6" and 12"H (150 mm and 300 mm H), Sold in Pairs, Black



Side Panels

- Keyed panel latch
- Toolless installation and Removal
- Electrically bonds with the cabinet frame when installed
- Includes two panels; enough to cover one side of one cabinet

Part Number	Standard Description
E010040-01X	Side Panel for InfiniRack Cabinet; for 39.4" D (1000 mm) x 42U Cabinet; 2 pcs per set; Covers one side of one cabinet; Solid; Locking
E010040-02X	Side Panel for InfiniRack Cabinet; for 41.3" D (1100 mm) x 42U Cabinet; 2 pcs per set; Covers one side of one cabinet; Solid; Locking
E010040-03X	Side Panel for InfiniRack Cabinet; for 47.2" D (1200 mm) x 42U Cabinet; 2 pcs per set; Covers one side of one cabinet; Solid; Locking
E010040-05X	Side Panel for InfiniRack Cabinet; for 39.4" D (1000 mm) x 45U Cabinet; 2 pcs per set; Covers one side of one cabinet; Solid; Locking
E010040-06X	Side Panel for InfiniRack Cabinet; for 41.3" D (1100 mm) x 45U Cabinet; 2 pcs per set; Covers one side of one cabinet; Solid; Locking
E010040-07X	Side Panel for InfiniRack Cabinet; for 47.2" D (1200 mm) x 45U Cabinet; 2 pcs per set; Covers one side of one cabinet; Solid; Locking
E010040-09X	Side Panel for InfiniRack Cabinet; for 39.4" D (1000 mm) x 48U Cabinet; 2 pcs per set; Covers one side of one cabinet; Solid; Locking
E010040-10X	Side Panel for InfiniRack Cabinet; for 41.3" D (1100 mm) x 48U Cabinet; 2 pcs per set; Covers one side of one cabinet; Solid; Locking
E010040-11X	Side Panel for InfiniRack Cabinet; for 47.2" D (1200 mm) x 48U Cabinet; 2 pcs per set; Covers one side of one cabinet; Solid; Locking
E010040-13X	Side Panel for InfiniRack Cabinet; for 39.4" D (1000 mm) x 52U Cabinet; 2 pcs per set; Covers one side of one cabinet; Solid; Locking
E010040-14X	Side Panel for InfiniRack Cabinet; for 41.3" D (1100 mm) x 52U Cabinet; 2 pcs per set; Covers one side of one cabinet; Solid; Locking
E010040-15X	Side Panel for InfiniRack Cabinet; for 47.2" D (1200 mm) x 52U Cabinet; 2 pcs per set; Covers one side of one cabinet; Solid; Locking

Bottom Panel

- Configure with InfiniRack (recommended) or order separately
- Seals the bottom of the cabinet to improve airflow efficiency
- Provides cable passthrough through floor
- Available in black and white
- Requires Air Dam Kit



Part Number	Standard Description
E010048-01X	Rear Bottom for InfiniRack,w/ brush, for 23.6"W (600 mm) x 1000mm Depth Cabinet
E010048-02X	Rear Bottom for InfiniRack,w/ brush, for 23.6"W (600 mm) x 1100mm Depth Cabinet
E010048-03X	Rear Bottom for InfiniRack,w/ brush, for 23.6"W (600 mm) x 1200mm Depth Cabinet
E010048-05X	Rear Bottom for InfiniRack,w/ brush, for 31.5"W (800 mm) x 1000mm Depth Cabinet
E010048-06X	Rear Bottom for InfiniRack,w/ brush, for 31.5"W (800 mm) x 1100mm Depth Cabinet
E010048-07X	Rear Bottom for InfiniRack,w/ brush, for 31.5"W (800 mm) x 1200mm Depth Cabinet



Air Dam Kit

- Configure cable manager with InfiniRack (recommended) or order separately
- Seals perimeter of front equipment mounting rails
- Maximizes airflow efficiency

Part Number	Standard Description
E010030-00X	Air Dam for InfiniRack Cabinet; for 23.6" W (600 mm) x 42U Cabinet
E010030-01X	Air Dam for InfiniRack Cabinet; for 23.6" W (600 mm) x 45U Cabinet
E010030-02X	Air Dam for InfiniRack Cabinet; for 23.6" W (600 mm) x 48U Cabinet
E010030-03X	Air Dam for InfiniRack Cabinet; for 23.6" W (600 mm) x 52U Cabinet
E010030-04X	Air Dam for InfiniRack Cabinet; for 31.5" W (800 mm) x 42U Cabinet
E010030-05X	Air Dam for InfiniRack Cabinet; for 31.5" W (800 mm) x 45U Cabinet
E010030-06X	Air Dam for InfiniRack Cabinet; for31.5" W (800 mm) x 48U Cabinet
E010030-07X	Air Dam for InfiniRack Cabinet; for 31.5" W (800 mm) x 52U Cabinet



Brush Kit

- Replacement brush for top and bottom panel cable openings
- Half-brush can be used in rail openings of 31.5 in (800 mm) wide cabinets instead of cable grommets for high-density cabling applications.
- UL 94V0 rated materials

Part Number	Standard Description
E010020-00B	Brush Kit for InfiniRack Cabinet; Pair; Black
E010020-05B	Brush Kit for InfiniRack Cabinet; 5 Each; Black



Blanking Panels

- Seals gaps to ensure optimal airflow
- Toolless installation and removal
- Made from UL 94-V0 rated material

Part Number	Standard Description
E010061-10B	Blanking Panel; 1U; 19" EIA; Pack of 10; UL94-V0; Black
E010061-10W	Blanking Panel; 1U; 19" EIA; Pack of 10; UL94-V0; White
E010062-05B	Blanking Panel; 2U; 19" EIA; Pack of 5; UL94-V0; Black
E010062-05W	Blanking Panel; 2U; 19" EIA; Pack of 5; UL94-V0; White



Get in touch today.

Sales Organization Contact Information

Dave Bercovich

Sales Director dave.bercovich@enconnex.com +1 (775) 772-6683

Rachel Cross

Regional Sales Manager rachel.cross@enconnex.com +1 (775) 562-2138

Isaac Osborne

Inside Sales Representative isaac.osborne@enconnex.com +1 (775) 562-2138

InfiniRack: Redefining what a data center cabinet should be.

Contact us directly.

Or learn more at **enconnex.com/infinirack-data-center-cabinet**

